



Lab Test Report

A Comprehensive Keypoint Intelligence Laboratory Evaluation

KYOCERA TASKalfa 6003i*

60 ppm Monochrome | Print • Copy • Scan • Fax



P Reliability	10
Apps/Onboard Tools	Not Rated
Image Quality	8.0
Print Quality	8.5
Copy Quality	7.0
Usability	8.0
Serviceability/Management	7.5
Walk-up Experience	8.0
Workstation Experience	8.5
Mobility	Not Rated
Security	9.0
Specifications	7.5
Speed	7.5
Print Speed	6.5
Scan Speed	9.5
Copy Speed	6.5
Power Consumption	Not Tested





OUR TAKE

The KYOCERA TASKalfa 6003i performed extremely KYOCERA TASKalfa 6003i Fast Facts* well in Buyers Lab's extensive lab test evaluation, proving to be a highly reliable product and a strong choice overall. The device's reliability is based off a similar engine which experienced only one misfeed over the course of its 225,000-impression durability assessment. Print and copy quality was extremely effective as well with bold, fully-formed text and dark solids that should more than suffice for standard office output. The device's control panel lacks the slide/swipe navigation seen more and more frequently among competing devices, as well as simple scan and copy menus to simplify selection of commonly-used functions. In addition, the scan and copy previews are somewhat limited compared to some of its peers. Still, usability was found to be very good overall. The control panel was intuitive and easy to navigate, and supports user-by-user customization, shortcut keys, and up to 50 job programs to streamline workflows. The TASKalfa 6003i is also HyPAS-enabled, allowing for seamless integration of customized workflow solutions to streamline complex tasks, reduce costs, and enhance security. Standard WiFi-Direct and NFC and support for Apple AirPrint®, Google Cloud Print®, and Kyocera Mobile Print® let users quickly and easily print from mobile devices. A very strong feature set solidifies the unit's outstanding value. A large QWERTY keypad and fast scan speeds make programming and delivery of scan destinations easy and fast, not to mention the smaller-than-average compressed file size of scanned colour documents helps optimize the device's storage space. The device exhibited fast job stream speed, a Buyers Lab test procedure that incorporates a mixed suite of job types to simulate real-world, multi-user print environments. Plus, the device displayed faster than average speeds on shortrun jobs in copy mode, which should be a boon to walk-up user efficiency. Based on its performance, Buyers Lab would highly recommend the KYOCERA TASKalfa 6003i for midsize to large workgroups.

Max Monthly Duty Cycle	250,000 impressions
Manufacturer's Recommend- ed Monthly Volume	Info not avail
Rated Speed	60 ppm
Std Paper Source(s)	Dual drawer
Std Paper Capacity	1,000 sheets
Paper Weights	52 to 300 gsm
Bypass/Paper Weights	150-sheet/52 to 300 gsm
Max Paper Capacity	7,150 sheets
System Memory (Std/Max)	4-GB RAM, 8-GB RAM/4- GB RAM, 8-GB RAM
Document Feeder/ Capacity	Opt RADF, DSPF and DSPF/140 orig, 270 orig, 270 orig
PDL/PCL	PCL 5/6/XL, PostScript 3, PRESCRIBE, XPS, Open XPS
HDD (Std/Max)	320-GB HD/320-GB HD
Scanner Technology/Speed	CCD/80 ipm colour, 80 ipm black or 100 ipm colour, 100 ipm black or 120 ipm colour, 120 ipm black
* At time of publication	

Test Duration: Two months, including a 225,000-impression and 22,500 scan durability test.

The scores herein represent Excellent (9-10), Very Good (7-8.5), Good (4-6.5), Fair (1.5-3.5) and Poor (0-1).

*Reliability, scan and image quality results are based on the performance of the KYOCERA TASKalfa 5003i, which uses the same engine.

Please visit www.buyerslab.com/bliQ for more information.



BENEFITS

- Maximize uptime thanks to outstanding reliability
- Robust feature set
- High quality output that easily meet the needs of general office environments
- Easy to use web user interface, detailed feedback, and ease of misfeed removal simplify administrator and service tasks
- Ensure unique settings are one click away via the driver's Quick Print tab, which enables users to create and save custom profiles as graphical icons
- Streamline scan and copy workflows with user by user control panel customization, shortcut keys, and up to 50 job programs
- Print from anywhere with mobile printing support for both Android and Apple devices
- Take advantage of KYOCERA's HyPAS Platform to connect to specialized and embedded applications
- Conveniently switch between PCL and PostScript for different job types from within the KX driver

ADVANTAGES

- Heavy paper weight support increases media flexibility
- Above-average maximum paper capacity means less time spent having to refill paper
- Above-average maximum memory for faster job processing
- Faster-than-average job stream time proves the device can seamlessly and expediently execute a variety of job types
- Faster-than-average speeds when copying short-run jobs
- Faster-than-average speeds when copying long-run simplex jobs
- Fast first-copy time from the document feeder
- Scan speeds were the fastest or among the fastest tested to date among peers
- Compressed file size of scanned media is smaller
- Excellent halftone range and fill in print mode
- Text appeared bold, crisp, and clean throughout image quality testing



LIMITATIONS

- No support for alternate simple scan or copy menus
- Scan and copy previews do not support page deletion or onscreen editing
- Unable to store extensions nor save domains as one-touch keys to the scan display
- Only quantity can be modified for jobs in queue
- No digital signature for job tracking; no support for MAC filtering for security
- Below average standard and maximum hard drive capacities mean less space for document storage on the device
- Below average standard paper capacity may require users to opt for extra paper trays when purchasing the device, adding to the overall cost of the machine

RELIABILITY

10

■ The unit is certified highly reliable by Buyers Lab, based on a machine that completed a 225,000-impression durability test and 22,500 scans with just one misfeed recorded and no service required.

Impressions Printed	225,000
Scanned Pages	22,500
Misfeeds	1
Misfeed Rate	1/225,000
Service Calls	0



APPS/ONBOARD TOOLS

Not Rated

- KYOCERA'S HyPAS Platform offers both Java-based and Web Services-based software development kits. According to KYOCERA, this approach provides a more open and flexible developer environment, which enables integration with systems that are already implemented in a customer's enterprise. DocuWare Connector serves as a bi-directional bridge between HyPAS-enabled and capable MFPs, and DocuWare on-premises and cloud-based enterprise content management systems.
- AccuSender, powered by Biscom, allows users to scan and send documents quickly to and from their KYO-CERA MFP using Biscom Secure File Transfer, email, or fax. KYOCERA notes that the solution is well-suited for organizations operating in the legal, financial, healthcare, and government segments, as they often send large files and are subject to tight security and privacy regulations.
- CentraQ and CentraQ Pro enable businesses to control data and printing costs while enhancing worker productivity. Users can release print jobs from any compatible device on the network. The solutions also support QR code release functionality. The Pro edition of the solution also offers six detailed reports, including device usage, individual user usage, device ranking, and more.
- DMConnect and DMConnect Pro enhance the benefits of a document management system by transforming KYOCERA MFPs into on-ramps for routing documents into any folder in an organization's DMS, allowing users to store, retrieve, and share files quickly, easily, and securely. In testing it was easy for administrators to develop, deploy, and maintain workflows, and even easier for end-users to use the system for their capture routing needs.
- PinPoint Scan 3 allows for scanning from the MFP to a PC with added speed, functionality, and versatility. Users can scan to a series of preconfigured destinations after entering a PIN, and all data is encrypted to protect sensitive information. The application easily allows end-users to create their own PIN and personalized scan destinations. It also requires minimal involvement on the part of IT staff.
- Teaching Assistant enables automated creation, printing, and grading of multiple-choice exams using popular bubble-sheet forms right from supported MFPs, with no need for client PC or server software.
- Microsoft connector allows users to access documents from SharePoint on-Premise, Exchange on-Premise, and Office 365 directly from the MFP's control panel.



IMAGE QUALITY

8.0

	Print Mode	Copy Mode
Text	Excellent	Good
Line Art	Very Good	Very Good
Halftone Pattern	Excellent	Very Good
Halftone Range	Excellent	Very Good
Solids	Very Good	Very Good

PRINT QUALITY

8.5

- Dark, sharp and fully formed text, with no signs of breakup under magnification
- Distinct fine lines, with consistent thickness, smooth circles and diagonal lines, with no evidence of breakup or stair-stepping, but toner overspray is evident under magnification
- Halftone fill was smooth, with smooth transitions between every level and no signs of banding
- Bold solids

Print Density

	Tested Device	Competitive Average
Black	1.38	1.38

Measurements are based on four readings corresponding to four different solid black locations on the output. The higher the density reading, the darker the image.

Visible Halftone Range

KYOCERA TASKalfa 6003i

Halftone output was visible from the 10% to 100% dot-fill levels, with distinct transitions between all levels.

The halftone range test original consists of 10 blocks of increasing dot-fill levels (10 to 100%, in 10% increments).



COPY QUALITY

7.0

- Text is bold and no overspray or halo are evident, but characters appear jagged on curves and straight lines. All characters have breakup toward the bottom of each letter.
- Distinct fine lines, with consistent line thickness, but some stair-stepping is evident
- Distinct separation between levels over the entire range of greyscale, and smooth dot-fill with no banding
- Dark solids, with smooth toner coverage

Copy Density

Original	Tested Model	Competitive Average
1.61	1.35	1.40

Measurements are based on two readings corresponding to two different solid black locations on the output. The higher the density, the darker the image.

Visible Halftone Range

KYOCERA TASKalfa 6003i

Halftone output was visible from the 15% (which is the minimum coverage area on the original) to 100% dot-fill levels, with distinct transitions between all levels.

The halftone range test original consists of eight blocks of increasing dot-fill levels (15%, 29%, 53%, 77%, 83%, 91%, 95%, 100%).

USABILITY

8.0

SERVICEABILITY/MANAGEMENT

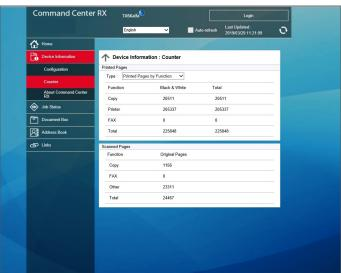
7.5

- Drivers can be installed simultaneously with each other and the feedback utility, and no user intervention is required for the configuration of accessories.
- The install utility also has built-in test-page printing, but drivers cannot be pushed out to multiple PCs during install.
- Browsing when adding a network scan to folder is available from the control panel, as well as LDAP support for programming destinations remotely



- KYOCERA Fleet Services (KFS) is a web-based service that streamlines remote fleet maintenance. The cloud-hosted solution enables administrators to view device status and easily identify and execute high-level maintenance tasks from anywhere, thus reducing service costs by circumventing on-site visits from technicians. It also includes a Remote Panel feature that allows administrators to remotely access the end users' operation panel to assist in navigation without a technician on site.
- The web user interface, Command Center RX, is logically organized and easy to use.
- Unlike with some competitors, a built-in search function to quickly find device settings and administrative tasks is not supported. Administrators also cannot create a shortcut when on a tab or settings page frequently used.
- KYOCERA Net Viewer enables device discovery and management of Kyocera hardware on the network. Administrators can sort devices by name or IP address and specify which information is shown on monitored devices. KYOCERA Net Viewer also allows administrators to create groups of products based on reporting or error notification requirements. Within a "report group" an administrator can receive reports via e-mail outlining a variety of device statistics, including printed page volumes and consumables levels, at defined time intervals. While Net Viewer does not support remote access to the device's service mode, it does provide access to the embedded web utility, where firmware can be upgraded from. Remote drive installation is not supported.
- The black toner bottle can be reused as a waste toner bottle. Simply remove the black toner bottle when it is empty, rotate the bottle and insert the bottle into the waste toner slot.





The main screen of the web user interface, Command Center RX, includes notifications and gauges on the status of the device including device state, and paper drawers and consumables in percent increments. Common job defaults can be set for print, scan, and copy. Administrators can also customize the Home screen and taskbar, as well as the scan and copy menus from Command Center RX. Print, scan, and copy usage can be restricted and tracked by user and group. Detailed job history lists are provided for print, scan, and copy jobs, but cannot be exported. Optional remote operation allows an administrator to operate the control panel from a PC and interact virtually across networks.





Both length and width guides slide in sync when adjusting paper size in the drawers and have blue locking tabs for easy view. The drawers also feature easy-to-see limit indicators for standard paper, envelopes, and small sizes. The soft close drawers make for no slamming of cassettes, and also pull out far enough for easy access in case of a misfeed.







Misfeed areas are easily identified inside the machine with blue labels and numbers.





Users are also presented with an animated video to help clear misfeeds; users can let the video play or scroll through step by step using the arrows at the control panel.





The process for replacing toner is simple and clean. Only when the container is empty will the device notify the user to open the front panel and make the replacement, helping to prevent premature replacement of toner. Guidance at the control panel is extensive and includes text, graphics, animation, and video.

Consumable Rated Yields

USER- REPLACEABLE	Competitive Average	Tested Model
Black Toner	59,133.33	35,000.00
Black Photoconductor	462,944.44	600,000.00
Black Developer	737,272.72	600,000.00



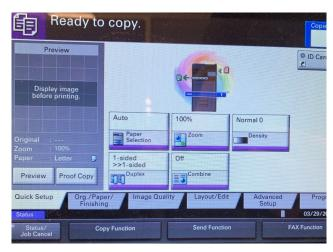
WALK-UP EXPERIENCE

8.0

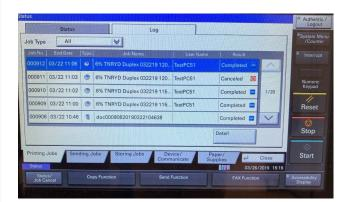
- The 256-mm control panel has been redesigned to be entirely touch outside of the Home hard key and is fully tiltable. The screen is also bright in default settings and is adjustable in one of five increments. However, slide/swipe navigation is not yet supported, and would further simplify the usability of the control panel.
- The Help button on the device tool bar is robust, listing three pages of explanations of basic operations, six pages of functions, and one page of trouble shooting skills. However, the information is not context sensitive for specific functions.
- The Home screen and taskbar scan be customized on a user by user basis with authentication. Functions can be added and removed, and relocated, though the functions available are somewhat limited.
- The scan and copy menus can also be customized on a user by user basis.
- The system does not support simple scan or copy interfaces, but both screens can be enlarged for the visually impaired.
- Scan preview allows users to enlarge the view, navigate through pages, and move images around, but does not support page deletion or onscreen editing. There is also no support for slide/swipe navigation through pages.
- Blank page removal and colour drop-out mode are both supported.
- Up to four LDAP servers are supported and destination addresses entered manually at the control panel can be added to the device-resident address book on the fly by end-users. Multiple destination types can also be stored into a one-touch address book entry, but users must first set up a group entry.
- The USB port is located on the right side of the control panel, and would be more visible if placed on the front of the panel. The USB menu does auto-populate when a USB device is inserted into the port, whereas some other systems require users to navigate through several menus to locate USB capabilities. In addition to support for encrypted PDF, users can name files, store them into subfolders, and create folders from the device. Scan preview is not supported when scanning to USB.
- Job build for scanning and copying is robust, with support for mix pages from the platen and document feeder, mixed-size original feeding, mixplex changes between batches, and image quality changes between batches. Users can change additional settings in between scanned pages, including duplex, resolution, bleed-thru, and skip blank pages. Staple can only be selected when starting the job build once the first image is scanned, users cannot go back and have the job stapled.







Navigating the control panel interface is simple and intuitive overall. Most commonly used scan and copy functions are selectable from each menu's first screen, helping to maximize efficiency. In addition, users can easily navigate to the scan or copy menus without having to return to the Home screen. The scan and copy menus can also be customized on a user by user basis by adding up to six shortcuts for functions that can be found under the System Menu button on the Home screen taskbar. In addition, up to 50 job programs can be saved within the scan or copy menus, or even on the Home screen, to streamline workflow of commonly run jobs.



Users can view all print, scan, and copy jobs in a single list, or they can choose to view only specific types of jobs. The number of originals and numbers of sets in a job are listed, as are jobs that are complete and incomplete. The queue displays the total number of sets in a job, but not the time until job completion. Jobs can be promoted to the top or one slot at a time for maximum flexibility. However, jobs cannot be modified beyond quantity.



The electronic QWERTY keypad appears when a search key is selected, or when entering an email destination from the scan screen. The keypad is large, and the keys are comfortably spaced. Dedicated "@" and "." Keys are provided on the main screen, but the ability to store extensions (.com, .net) is not supported, nor are typical domains (@gmail.com, @yahoo. com). A subject and three body templates can be stored. A hard keyboard is available as an option.

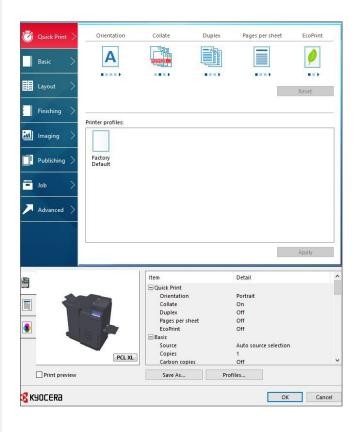


WORKSTATION EXPERIENCE

8.5

- Streamline complex workflows via the Quick Print tab.
- Easily switch between PCL and PostScript drivers for different job types, whereas competitors typically require users to have to go through printer properties in order to switch between drivers.
- Direct print capabilities are robust and include support for PDF, JPEG, TIFF, DOC, XLS, and PPT formats, as well as the ability to output multiple jobs and sets, change quantity, change simplex/duplex, select paper size and source, apply corner stapling, and create profiles.
- Secure print procedures are intuitive, and username and filename can be changed via the Custom Name function; however, any user can delete a secure print job.
- Highly detailed consumables status and highly customizable email alerts are supported from the embedded web server for conditions including add paper, add toner, cover open, paper jam, low toner, almost full waste toner box, and all other errors.
- The driver includes Eco Print (reduces the amount of toner used) and Print Preview (provides on-screen preview of every page of the job, along with the ability to zoom in and cancel the job). However, no changes can be made to the document from the preview function.
- Any driver settings that are not compatible are greyed out and not selectable, whereas some competitors allow users to scroll over the greyed out settings with their mouse and receive a pop up on how to get the setting to work.
- The Batch Copies feature separates copies of a print job into different batches by enabling the user to select the number of copies in each batch. Users can name each batch printing job and save its settings for future use. A storage device must be installed or RAM disk enabled in order for this feature to be used.





While an entire tab of the driver cannot be customized, users can save custom profiles that are stored as graphical icons via the Quick Print tab to allow programming of complex jobs in one click. Users can click on the Save As button on any of the tabs to save currently selected settings, name the new profile, and add a description for storage on the Quick Print tab.

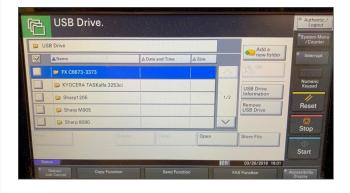


Most typical print job settings are selectable from the Basic tab, including paper type and source, duplex, EcoPrint On/ Off, quantity, and collate sets, although finishing selections such as stapling are programmable from the Finishing tab.





When the user sends a print job a pop up box appears showing all the paper trays and amounts of paper available in each drawer in percent increments, toner remaining in percent increments, and jobs in the print queue. Print job completion and deletion are supported. However, if the user closes out the pop up box during the print process, print job completion and/or deletion will not reappear.



The print from USB menu is automatically populated, with support for PDF, JPEG, and TIFF formats. Users can also change settings for quantity, simplex/duplex, and paper size and source. Users can also navigate and print from subfolders. However, file preview did not function.

MOBILITY

Not Rated

The device provides standard WiFi-Direct and NFC support for Android mobile devices. The optional IB-51 for wireless LAN interface extends communication distance to 328.1 feet. Mobile printing is also supported via Apple AirPrint, Google Cloud Print, and Kyocera Mobile Print.

SECURITY

9.0

- Standard secure print, encrypted secure print, encrypted scanning, and encrypted USB scanning
- Standard hard drive overwrite and encryption
- Optional ID card authentication
- Administrators can limit or restrict access to the control panel and the USB port
- No support for digital signature
- No support for MAC filtering



SPECIFICATIONS

7.5

- Above average max memory means faster processing of data
- Heavy paper weight support increases media flexibility
- Below average standard and maximum hard drive capacity limits the amount of data users can store on the machine
- Above average maximum paper capacity means less time spent having to refill paper
- Optional 270-sheet duplex single pass feeder supports multi-feed detection to minimize risk of misfeeds and scans at 120 ipm
- Paper handling options include a dual 500-sheet paper drawer, a dual 1,500-sheet paper drawer, and a 3,000-sheet side large capacity tray (A4)
- Optional 4,000-sheet finisher allows for more complex jobs and can be configured with an optional hole punch unit, optional 7-bin mailbox (100 sheets per bin), and optional booklet/tri-fold unit; 500-sheet internal finisher and 1,000-sheet finisher also supported

SPEED

7.5

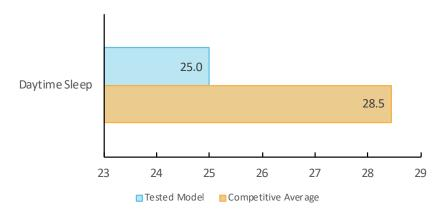
PRINT SPEED

6.5

Print speeds were good overall. The device's much faster than average job stream test performance means the device should be highly productive in multi-user print environments. First-print time from daytime sleep mode as well as first-print time for PPT files were both slightly faster than average.

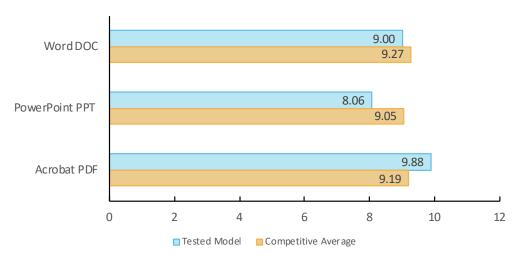


Recovery Times (in Seconds)



Recovery time in seconds indicates the time it took to warm up, process the image and deliver a single-page test document to the output tray. The unit was tested with the PCL driver.

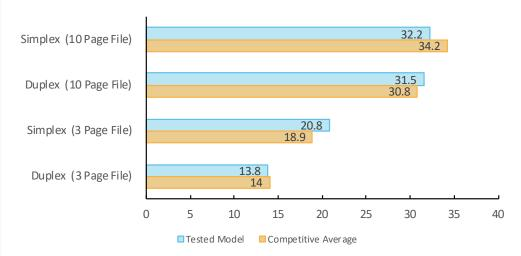
First-Page Print Time From Ready Mode by File Type (in Seconds)



First-print time indicates the time it took to process the image and deliver a single-page test document to the output tray. The unit was tested using the PCL driver.

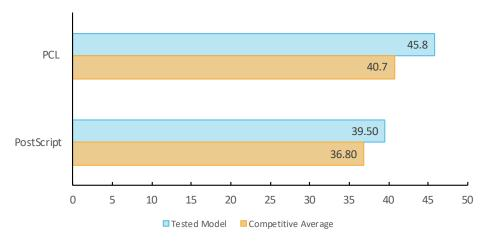


Single-Set Print Speed (in PPM)



Single-set speed is tested using Buyers Lab's proprietary 3-page and 10-page testing documents. The unit was tested using the PCL driver.

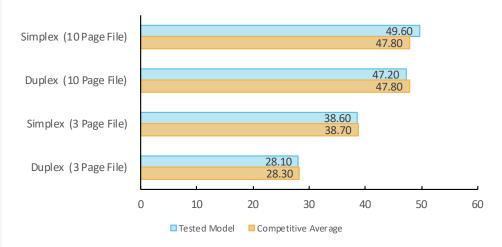
Job Stream Test



BLI's job stream includes Word documents, Outlook email messages, Excel spreadsheets, PowerPoint, HTML and Acrobat PDF files, totalling 19 pages. This test simulates the type of traffic a typical device might experience in a real-world, multi-user environment. All of the files are sent to the device as a group, at which time the stopwatch begins; timing ends when the last page of the last file exits the device.



Average Print Speed (Multi-Set; in PPM)



Speed is tested using Buyers Lab's proprietary 3-page and 10-page testing documents. Buyers Lab obtains the overall speed by averaging the tested speed for each run length (1, 5, 10, and 20 sets). The unit was tested using the PCL driver.

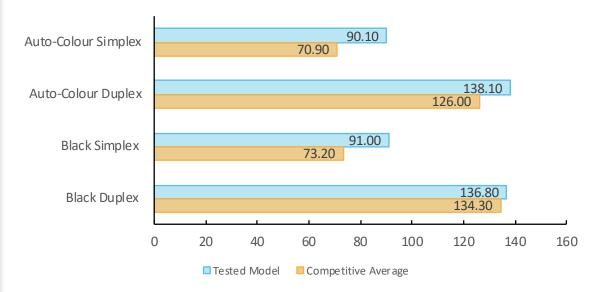
Tests were conducted using U.S. letter-size paper; A4 results may vary slightly.

SCAN SPEED

9.5

Scan speeds were the fastest or among the fastest tested to date among its peers. Colour file size was smaller than average when compressed. No compression exists in black-and-white mode, but scan file size is relatively competitive to other non-compressed files.

Scan Speed (in IPM)



Testing is conducted with a 10-page file scanned in default mode at 300 dpi in PDF format.

Tests were conducted using U.S. letter-size paper; A4 results may vary slightly.



Scan File Size (in KB)

Tested Model	Competitive Average
569.00	772.00
143.00	148.00
47.00	53.00
47.00	46.00
	569.00 143.00 47.00

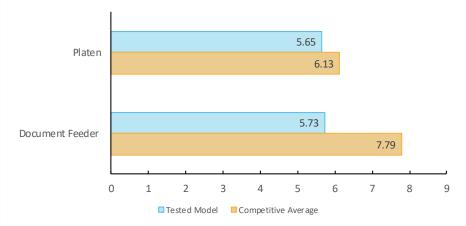
Testing is conducted with single-page files scanned at 300 dpi in PDF format.

COPY SPEED

6.5

Much like print speed, copy speeds were generally competitive. First-copy times from the document feeder and speeds when copying short-run jobs are faster than average.

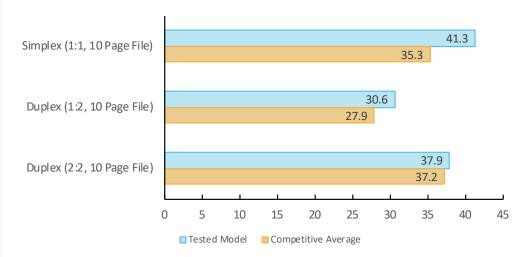
First-Copy Times (in Seconds)



First-copy time is measured as the time it takes for a single copy to completely exit the device when a copy is made from an original placed in the document feeder and on the platen.

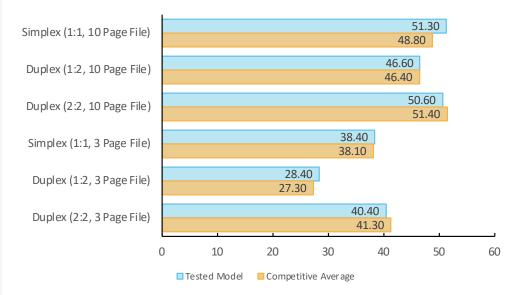


Single-Set Copy Speed (in CPM)



Single-set copy speed is tested using 3-page and 10-page mixed-colour and black documents. Timing begins as the start button is pressed, pages are scanned through the document feeder and timing ends when the last page of a single-set of the document exits the device.

Average Copy Speed (in CPM)



Copy speed is tested using 3-page and 10-page mixed-colour and black documents. Buyers Lab obtains the overall speed by averaging the tested speed for each run length (1, 5, 10, and 20 sets).

Tests were conducted using U.S. letter-size paper; A4 results may vary slightly.



POWER CONSUMPTION

Not Tested

Because the unit was field tested, Buyers Lab technicians could not calculate annual power consumption.

Environmental Features

Specified capable of running recycled paper (30%/50%/100% post-consumer content)	Yes
Instant/Quick Fusing	Yes
Duplexing	Yes
Toner-save mode	Yes
RoHS compliant	Yes
Toner cartridge recycling program for this product	Yes
Ability to program features such as duplexing and auto shut-off over entire fleet	Yes
What tool can be used to do this?	INA
Eco-Label Certifications	
ENERGY STAR	Yes
Other	ECMA-370/The Eco; EPEAT level pending

INA: The vendor declined to provide this information

NA: Not applicable



SUPPORTING TEST DATA

Test Environment: This product was tested in Buyers Lab's US test lab, in an environment monitored by two Temp/RH chart recorders, which ensures that the typical office conditions are being maintained. All products lab tested by Buyers Lab are powered by dedicated circuits.

Test Equipment: : Buyers Lab's dedicated test network in the US, consisting of Windows 2008 servers, Windows 7, and 8 and 10 workstations, 10/100/1000BaseTX network switches and CAT5e/6 cabling.

Test Duration: Products are tested for two months, a portion of which consists of a durability test during which the product is run at half of its manufacturer-rated maximum monthly volume, with 25 percent of the test volume comprised of copy jobs and 75 percent comprised of print jobs. Buyers Lab's daily test usage is designed to replicate real-world use over an eight-hour workday, and as such includes a mix of various-size documents, simplex and duplex modes, and a mix of short, moderate and long run lengths, and on/off cycles, throughout the day. The durability evaluation also includes testing of the document feeder/scanner in simplex and duplex modes for an additional 10 percent of the monthly maximum volume, evenly divided over the course of the test.

Tested Configuration: Field tested KYOCERA TASKalfa 6003i; Lab tested KYOCERA TASKalfa 5003i base unit, plus Finisher DF-7130, Document Feeder DP-7130, and PF-7110 paper feeder.

Test Procedures: Buyers Lab's lab testing includes both Buyers Lab proprietary and industry-standard test procedures and documents. The reliability test is conducted using Georgia Pacific and Boise paper in the US, and UPM, Data Copy and Mondi paper in the UK. In both labs, 30 percent of the paper is recycled. The media used for image quality testing is Georgia Pacific Printing Paper (24 lb., 96 brightness) in the US and UPM Future ImageTech 100 gsm in the UK.

Competitive Average Model Group: Buyers Lab defines competitive models as comparably equipped models, that support the same maximum paper size as the tested model, in the same speed range (+/- 5ppm), with a similar duty cycle and target market. Tested speed performance is compared to competitive devices in this speed range tested to date. For all other sections that have data analysis, comparisons are made against competitive devices in this speed range.

Note: This report is based on Buyers Lab testing one representative test sample at a specific point in time. Buyers Lab is not responsible for differences in performance that may be the result of lot-to-lot variation, changes in production and machine modifications implemented by the manufacturer, service issues or any other reason beyond Buyers Lab's control. Test unit serial #: KM6526B9

About Keypoint Intelligence - Buyers Lab: Keypoint Intelligence is a one-stop shop for the digital imaging industry. With our unparalleled tools and unmatched depth of knowledge, we cut through the noise of data to offer clients the unbiased insights and responsive tools they need in those mission-critical moments that define their products and empower their sales.

For over 50 years, Buyers Lab has been the global document imaging industry's resource for unbiased and reliable information, test data, and competitive selling tools. What started out as a consumer-based publication about office equipment has become an all-encompassing industry resource. Buyers Lab evolves in tandem with the ever-changing landscape of document imaging solutions, constantly updating our methods, expanding our offerings, and tracking cutting-edge developments.



Keypoint Intelligence - Buyers Lab • North America • Europe • Asia

Randy Dazo, Group Director,

Office Technology & Services

Deanna Flanick, CRO

Matt Farmer, Vice President, Finance

Jamie Bsales

Director, Solutions/Security Analysis Jamie.Bsales@keypointintelligence.com

George Mikolay

Associate Director, Copier MFP/Production Analysis George.Mikolay@keypointintelligence.com

Carl Schell

Managing Editor Carl.Schell@keypointintelligence.com

U.S. ANALYSTS



Kris Alvarez

Editor

Kris.Alvarez@keypointintelligence.com

Lee Davis

Senior Editor, Scanner Analysis & Software Evaluation Lee.Davis@keypointintelligence.com

Kaitlin Shaw

Senior Editor, Printer/MFP Analysis Kaitlin.Shaw@keypointintelligence.com

EUROPEAN ANALYSTS 1111

Priya Gohil

Senior Editor

Priya.Gohil@keypointintelligence.com

Simon Plumtree

Senior Editor

Simon.Plumtree@keypointintelligence.com

Andrew Unsworth

Senior Editor, Software Evaluation Andrew.Unsworth@keypointintelligence.com

LABORATORY A

Pete Emory

Director, U.S./Asia Research & Lab Services

David Sweetnam

Director, EMEA/Asia Research & Lab Services

COMMERCIAL

Mike Fergus

Vice President of Marketing & Product Development

Gerry O'Rourke

International Commercial Director

CERTIFICATE OF RELIABILITY

Awarded to the

KYOCERA TASKalfa 6003i*



RANDY DAZO, GROUP DIRECTOR,
OFFICE TECHNOLOGY & SERVICES

January 2020

Date

*Reliability, scan and image quality results are based on the performance of the KYOCERA TASKalfa 5003i, which uses the same engine.

This is to certify that when subjected to a 225,000-impression Buyers Lab durability test, the KYOCERA TASKalfa 6003i proved to be a highly reliable product.

BUYERS LABORATORY

THE LEADING INDEPENDENT OFFICE PRODUCTS TEST LAB AND BUSINESS CONSUMER ADVOCATE

NORTH AMERICA • EUROPE • ASIA • KEYPOINTINTELLIGENCE.COM

©2020 Keypoint Intelligence. Reproduced with permission.